



Table of contents

Important ages

- 4 Full Retirement Age (FRA)
- 4 Milestone ages

Retirement benefits

- 5 Requirements to qualify for Social Security retirement benefit
- 5 Retirement benefit increases and decreases
- 6 Primary insurance amount (PIA)
- 6 Potential options to stop Social Security

Earnings test and COLA numbers

- 7 Cost of living numbers for 2025
- 7 Earnings test

Spousal and survivor percentages and key facts

- 8 Spousal percentages and key facts
- 9 Survivor percentages and key facts

Spousal and survivor benefits nuances

- 10 Coordinating spousal and retirement benefits
- 10 Lower earner applies first
- 10 Excess spousal benefit

- 11 Spousal and survivor case study
- 12 Widow(er) limit
- 12 Widow(er) switch-up options
- 13 Length-of-marriage requirements
- 13 Key facts comparison

Divorcee benefits

- 14 Requirements to receive a divorcee benefit
- 15 Remarriage (applicable for divorcees and widow(er)s)

Government employees

- 16 Windfall Elimination Provision and Government Pension Offset
- Windfall Elimination Provision Adjustment Based on Years of Substantial Earnings
- 18 Federal retirement plans
- 19 Military and railroad retirement plans

Disability benefits

- 20 Recent work test
- 20 Duration of work test for disability benefits
- Social Security Disability Insurance (SSDI) vs.
- Supplemental Security Income (SSI)

Family benefits

- 22 Eligibility for family benefits
- 22 Maximum family benefits
- Widow(er) Comparison: aged, child-in-care and disabled widow(er)

Taxes

- 24 Determining the taxable portion of Social Security
- 24 Combined income
- 25 FICA taxes
- 25 Workplace contributions

Medicare

- 26 Medicare taxes on earnings
- 26 Medicare, Social Security and HSA nuances

- 27 Medicare Parts A and B (Original Medicare)
- 28 What Original Medicare doesn't cover
- 29 Medicare Parts B and D premiums for 2025
- 30 Original Medicare costs
- 31 Medicare Part D prescription drug coverage
- 32 Comparison between Medicare Advantage and Supplement Plans
- 33 Differences in Medigap/Supplement Plans
- 34 Initial and Special Enrollment Periods
- 35 Other Enrollment Periods



Full Retirement Age (FRA)

RETIREMENT AND SPOUSAL BENEFITS	66 YEARS	66 YRS + 2 MOS	66 YRS + 4 MOS	66 YRS + 6 MOS	66 YRS + 8 MOS	66 YRS + 10 MOS	67 YEARS	
	_	_	_	_	_			
YEAR OF BIRTH	1943-1954	1955	1956	1957	1958	1959	1960+	

Milestone ages

- Catch-up contributions for IRA, 401(k), 403(b) and other employer sponsored retirement plans
 - Penalty-free withdrawals from governmental retirement plans for public safety employees who are separated from service Disabled widow eligible for Social Security survivor benefit
- Penalty-free withdrawals from 401(k) if separated from service Additional contributions for Health Savings Accounts
- Penalty-free withdrawals from IRA and retirement plans In-service distribution if plan permits
- Minimum Social Security survivor benefits
- Minimum Social Security retirement benefits
 Minimum Social Security spousal benefits

- Medicare eligible
 HSA penalty-free withdrawals for nonqualified medical
 expenses* (qualified medical expenses are tax free)
- FRA for retirees born 1943–1954
 Maximum spousal benefits for spouses born 1943–1954
 Maximum survivor benefits for survivors born 1945–1956
- FRA for retirees born 1960 or later

 Maximum spousal benefits for spouses born 1960 or later

 Maximum survivor benefits for survivors born 1962 or later
- Maximum Social Security retirement benefit
- Required minimum distributions for traditional IRAs and some retirement plans

Sources: Social Security Administration, IRS.

^{*} Please contact a tax advisor for information on qualified medical expenses.

Requirements to qualify for Social Security retirement benefits

40

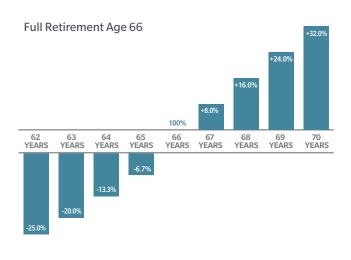
You must work for at least 40 quarters to be eligible for Social Security retirement benefits

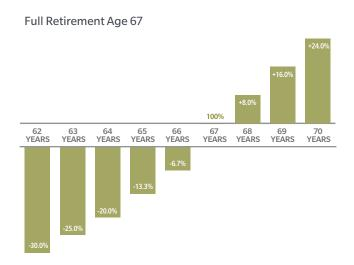
35

Your Social Security retirement benefits are averaged over your 35 highest-earning years 2.5%

Cost-of-Living adjustment (COLA) for 2025

Retirement benefit increases and decreases





Source: Social Security Administration.

Benefits are adjusted yearly to reflect the increase, if any, in the cost of living as measured by the Consumer Price Index. The Social Security Administration adds the cost of living increase (if any) beginning with the year you turn 62. You don't have to be receiving Social Security benefits in order to receive the cost of living increase.

Primary insurance amount (PIA)

PIA is the Social Security retirement benefit at Full Retirement Age (FRA). It is the sum of three separate percentages of average indexed monthly earnings (AIME). For 2025, the percentages (bend points) are shown below.

BEND POINT 1

■ 90% of the first \$1,226 of AIME

BEND POINT 2

32% of AIME over \$1,226 and through \$7,391

BEND POINT 3

■ 15% of AIME over \$7.391

Potential options to stop Social Security

Before FRA

GO BACK TO WORK

Benefits will be temporarily withheld.*

At/after FRA

SUSPEND BENEFITS

- Eight percent annual growth continues off current amount.
- Cannot receive spousal benefits nor can your spouse receive a spousal benefit off you.
- Medicare premiums are paid out of pocket.

Any age

WITHDRAW APPLICATION

- Must be done within first twelve months
- Must repay everything (Social Security, taxes withheld, Medicare)

^{*}If you are under FRA and go back to work, any benefit (retirement, spousal or survivor) may be withheld. If some of your retirement benefits are withheld because of your earnings, your monthly benefit will increase starting at your FRA to take into account those months in which benefits were withheld.

Cost of living numbers for 2025

Earnings requirement to qualify for Social Security and Medicare credits

\$1,810 per quarter

\$7,240 per calendar year

Maximum taxable earnings

\$176,100

MEDICARE:

Work and Social Security (earnings test)*

Affects Social Security benefits received before Full Retirement Age (FRA)

AGE	2025 EARNINGS LIMITS	WITHHOLDING
Under FRA for the full year	\$23,400 (\$1,950 per month)**	\$1 in benefits withheld for every \$2 in earnings above limit
Reach FRA during 2025	\$62,160 (\$5,180 per month)**	\$1 in benefits withheld for every \$3 in earnings above limit

Average and maximum monthly benefits (2025)

MAXIMUM MONTHLY RETIREMENT BENEFIT AT FRA

\$4,018

AVERAGE MONTHLY BENEFIT FOR RETIRED WORKER

\$1,976

AVERAGE MONTHLY WIDOW(ER)
BENEFIT

\$1,832

AVERAGE MONTHLY BENEFIT RETIRED COUPLE, BOTH RECEIVING BENEFITS

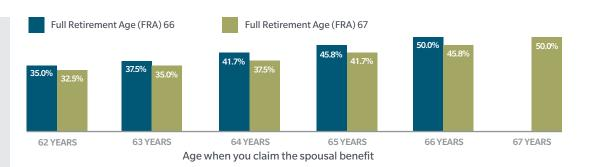
\$3,089

^{*} Earnings test affects retirement, spousal, survivor and divorcée benefits received before FRA. Gross wages in or after the month you reach FRA do not count toward the earnings test. Social Security only considers gross wages earned after you start Social Security. If married, Social Security looks at the gross wages of the spouse receiving Social Security benefit (not joint income). Earnings test is based on gross wages before contributions to employer sponsored retirement plans, health insurance plans and other deductions that may reduce federal taxes. Dividend, capital gains, rental income, pensions, distributions from IRAs and workplace retirement plans, etc. may not be counted as earned income. Severance pay is counted as earned income. Unemployment benefits are an entitlement benefit and not counted as earned income. Please contact a qualified tax advisor for more information on earned income. See footnote on page 6 for information on how benefits are refigured.

^{**}Special earnings monthly limit may apply the first calendar year. This limits monthly earnings to \$1,950 (\$5,180 if you reach FRA in 2025) starting in the month Social Security benefits begin and ending in December (or the month before you reach your FRA in 2025). If gross wages exceed \$1,950 (\$5,180 if you reach FRA in 2025) in any remaining month of the calendar year (remaining month until the month before reaching FRA in 2025), you won't be entitled to any benefit for that month. In the second year, the SSA applies the annual earnings limit.

Spousal percentages

FRA for **spousal benefits** is age 66 for anyone born from 1943 to 1954. It increases by two months for every year from 1955 to 1959. FRA is age 67 for anyone born 1960 or later.



Spousal benefits key facts

REOUIREMENTS TO RECEIVE A SPOUSAL BENEFIT

- Must be currently married to your spouse for one year (ten years if divorced)
- Your spouse must be receiving their retirement or disability benefit
- Available even if you didn't work

IF BOTH SPOUSES WORKED

- Generally receive greater of your retirement or spousal benefit
- Option to start with spousal and switch to your retirement benefit was only available to people born on or before 1/1/1954

SPOUSAL BENEFIT CALCULATION

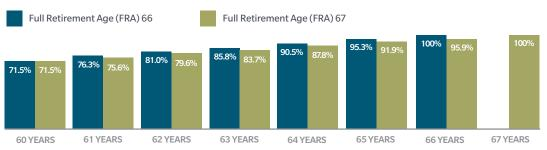
- Amount based on your spouse's benefit at their FRA (regardless of your spouse's age when your spouse claimed their Social Security benefit)
- Percent based on your age when you apply

CLAIMING BEFORE FRA

- If your spouse claims before or after FRA, it doesn't impact how much you receive as a spousal benefit
- If you claim before FRA, it reduces the total amount you receive after your spouse applies

Survivor percentages

FRA for **survivor benefits** is age 66 for anyone born 1945 to 1956. It increases by two months for every year from 1957 to 1961. FRA is age 67 for anyone born 1962 or later.



Age when you claim the survivor benefit*

Survivor benefits key facts

REQUIREMENTS TO RECEIVE A SURVIVOR BENEFIT

- Must be married to your spouse for nine months (ten years if divorced)
- Must be age 60 or older (50 if you are disabled, see page 23) or have a "child-in-care" (see pages 22 and 23)

SURVIVOR BENEFIT CALCULATION

- Amount based on benefit deceased spouse was receiving (see page 12 for more information)
- Percent based on how old you are when you apply for survivor benefit

EVENTS BEFORE FRA

- If you claimed your retirement or spousal benefit before FRA, you are still eligible for maximum survivor benefit
- If deceased passed away before FRA without claiming, survivor benefit is based on what deceased would have received at their FRA**
- If widow is between ages 60 and 70, widow may be eligible to start with one benefit and switch to the other (see page 12)
- Earnings test affects benefits received before FRA

^{*} If deceased claimed before their FRA, there is a special calculation for the surviving spouse called the widow(er) limit. See page 12.

^{**} If deceased was receiving disability benefits, survivor benefit based on what deceased was receiving.

Coordinating spousal and retirement benefits*

HAS YOUR SPOUS	HAS YOUR SPOUSE APPLIED FOR THEIR RETIREMENT BENEFIT?		
YES	■ You receive the greater of your retirement or the spousal benefit		
NO	Start with your retirement benefitWhen your spouse applies, top off existing amount with excess spousal benefit		

Lower earner applies first



Excess spousal benefit

Excess spousal Maximum spousal Your retirement benefit** benefit at your FRA benefit at FRA

^{*} Option to start with the spousal and switch to your retirement benefit was only available to people born on or before 1/1/1954.

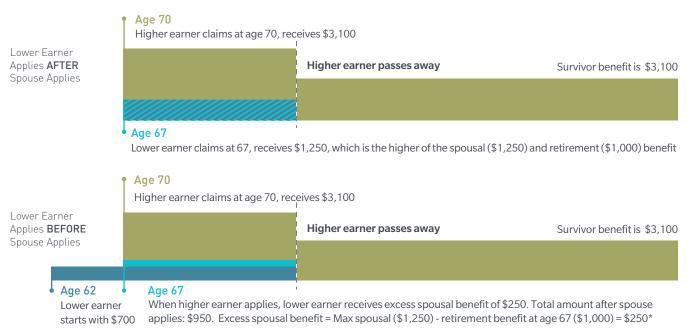
^{**} Excess spousal benefit is further reduced if you are under FRA when your spouse applies for their Social Security retirement benefit.

Spousal and survivor case study

ASSUMPTIONS

- Both spouses worked and paid into Social Security. FRA for both is age 67.
- Lower-earning spouse is 3 years younger than higher-earning spouse

- Higher earner benefit at age 67 is \$2,500, at age 70 is \$3,100
- Lower earner benefit at age 67 is \$1,000, at age 62 is \$700



For illustrative purposes only. Assumes no inflation. Please contact the Social Security Administration for the most accurate information.

^{*}Excess spousal may be reduced if lower earner is under FRA when their spouse applies.

Deceased claimed before passing*

Deceased claimed before Full Retirement Age (FRA)

Widow(er) limit may apply

Deceased claimed at or after Full Retirement Age

Widow(er) benefit based on amount deceased was receiving at death**

Widow(er)'s percent based off deceased's FRA

benefit. See page 9 for widow(er)'s percent.

Deceased did not claim before passing

Deceased passed away before Full Retirement Age (FRA)

Widow(er) benefit based on deceased's retirement benefit at FRA**

Deceased passed away at or after Full Retirement Age

GREATER OF:

 $\label{eq:widow} Widow(er) \ benefit \ based \ on \ deceased's \ retirement \ benefit \ at \ FRA \ plus \ any \ credits^{**}$

Widow(er) limit

Use this formula if the deceased claimed before FRA

SURVIVING SPOUSE RECEIVES LESSER OF:

Е

Benefit deceased was receiving at death

82.5% of deceased's FRA benefit

Widow(er) switch-up options

OPTION 1

Start with reduced survivor benefit as early as age 60

2

Start with reduced retirement benefit as early as age 62

Switch to retirement benefit at any time between ages 62 and 70

Switch to survivor benefit at any time

^{*} If the deceased was receiving disability benefits, the survivor percent is based on the deceased's disability benefit.

^{**} Adjusted for survivor's age at time of filing for survivor benefit. Earnings limit applies to benefits received before FRA.

Length-of-marriage requirements

SPOUSAL BENEFIT

One continuous year just before filing for benefits

SURVIVOR BENEFIT

■ At least the nine months before the worker dies

DIVORCED BENEFIT

■ 10 continuous years

CHILD-IN-CARE BENEFIT

■ No length-of-marriage requirements

Key facts comparison (for married couples and divorcees)

MAXIMUM PERCENT

- Spousal: 50% of your spouse's Full Retirement Age (FRA) benefit
- Survivor: 100% of the deceased's benefit*

AMOUNT BASED ON

- Spousal: Your spouse's FRA benefit
- Survivor: Your spouse's benefit at death (if they died before claiming; based on greater of their FRA benefit or what they would have been entitled to at death)

IF YOU CLAIM YOUR RETIREMENT BENEFIT BEFORE FRA**

- Spousal: reduces your spousal and retirement benefit***
- Survivor: no impact; percent is based on your age when you claim the survivor benefit

IF YOUR SPOUSE CLAIMS THEIR BENEFIT BEFORE FRA

- Spousal: no impact because spousal benefit is based on your spouse's FRA benefit
- Survivor: reduces survivor benefit because survivor benefit is based on when the deceased claimed

^{**} Earnings test applies to benefits received before FRA.

^{***} Spousal is the benefit you receive off your spouse while your spouse is alive.

Receiving a benefit off your spouse will not reduce your spouse's benefit.

^{*}See page 12 if deceased claimed before FRA. Source: Social Security Administration.

Requirements to receive a divorcee benefit

	SPOUSAL	SURVIVOR
Minimum age for benefit	62 or older	60 or older (50 if you are disabled)
Percent	32.5%–50% of ex-spouse's Full Retirement Age (FRA) benefit	71.5%–100% of deceased's benefit
Length of marriage	10 consecutive years	10 consecutive years
Your current marital status	Unmarried	Unmarried or remarried after age 60
Your former spouse	Former spouse must be age 62 or disabled Former spouse does not need to apply for a retirement benefit (unless divorce was less than two years ago)*	Former spouse must have qualified for retirement or disability benefits
If both spouses worked	Generally receive greater of your retirement or spousal benefit	Receive greater of your retirement or deceased's retirement benefit
Switching benefits	N/A. When you apply you will receive the higher of your own benefit or the spousal off your ex.** The option to start with spousal and switch to your retirement benefit was only available if you were born on or before 1/1/1954.	Start with reduced survivor, switch to retirement Or, start with reduced retirement, switch to full survivor

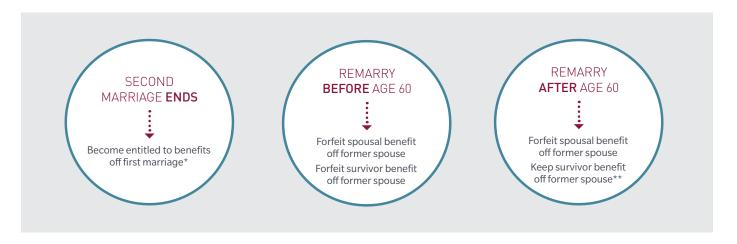
Earnings limit applies to benefits received before FRA.

^{*} If divorce was less than two years ago, former spouse needs to apply in order for you to receive a spousal benefit.

^{**} If your ex is not 62 when you apply, you will receive your retirement benefit. When ex-spouse turns 62 you may request an excess spousal benefit if available.

Remarriage (applicable to divorcees and widow(er)s)

- If your former spouse remarries, it does not affect your divorcee benefits.
- If you remarry you usually forfeit benefit off the first marriage. Two exceptions:
 - Second marriage ends (through divorce, annulment or death): you may become re-entitled to benefits off the first marriage*
 - You remarry after 60: forfeit spousal benefit off first spouse, but retain the survivor benefit off them



^{*} If first marriage ended due to divorce, assumes marriage lasted ten consecutive years before divorce. If first marriage ended due to death of spouse, the marriage must have been in existence for nine months before the death of the spouse.

^{**} Receive greater of spousal/survivor benefit of current spouse, your retirement benefit or survivor benefit of former spouse. Source: Social Security Administration.

Windfall Elimination Provision and Government Pension Offset

	WINDFALL ELIMINATION PROVISION (WEP)	GOVERNMENT PENSION OFFSET (GPO)
Who it affects	You received a pension from a position that didn't pay into Social Security (including certain foreign pensions) and Social Security benefits.	You worked in a federal, state or local government position that didn't pay into Social Security; your spouse worked in the private sector.
What it may reduce	Your retirement or disability benefit Spousal benefit based off of you	Reduce Social Security spousal/survivor benefits off your spouse by two-thirds of your government pension
Maximum reduction	\$613.00 per month if you turn age 62 in 2025 Reduction cannot exceed 50% of the amount of the pension received from noncovered employment	May fully or partially eliminate Social Security spousal and survivor benefit
Exceptions	Survivor benefit off you is not reduced Eliminated if you have 30 years of substantial earnings (see page 17)	Last 60 months of government employment covered by both Social Security and the pension plan that provides your government pension*

You are subject to WEP and GPO even if you take a lump sum. In this case, the lump sum will be prorated to determine the monthly pension amount.

WEP and GPO only limits the amount that can be paid to the spouse who has non-covered employment. The spouse with covered employment under Social Security is not affected by WEP and GPO.

WEP does not apply to benefits from foreign Social Security systems that are based on a "totalization" agreement with the United States

^{*}If at any time during the last 60 months of government service, you worked in non-covered employment under the retirement system that provides the pension, the spousal/survivor benefit will be subject to GPO even if you concurrently worked in another position with the same employer covered by Social Security.

Source: Social Security Administration.

Windfall Elimination Provision Adjustment Based on Years of Substantial Earnings*



^{*}Substantial earnings for selected years are \$32,700 (2025), \$31,275 (2024), \$29,700 (2023), \$27,300 (2022), \$26,550 (2021), \$25,575 (2020), \$22,050 (2015), \$19,800 (2010), \$16,725 (2005), \$14,175 (2000), \$11,325 (1995), \$9,525 (1990) \$7,425 (1985), \$5,100 (1980). See Social Security Publication "Windfall Elimination Provision" for more details. The amounts in the chart do not reflect the effect of cost-of-living adjustments, early retirement, delayed retirement or other factors.

Federal retirement plans

	CIVIL SERVICE RETIREMENT SYSTEM (CSRS)	CIVIL SERVICE RETIREMENT SYSTEM (CSRS) OFFSET	FEDERAL EMPLOYEES RETIREMENT SYSTEM (FERS)
Date of hire	Hired prior to 01/01/1984	Rehired after a break in service	Hired on or after 01/01/1984
	Or rehired after a break in service of less than one year from CSRS	of more than one year and with at least five years of creditable civilian service by 01/01/1987	Or rehired after a break in service greater than one year but with less than five years of creditable CSRS civilian service
			Or transferred to FERS from CSRS
Subject to WEP and/or GPO*	WEP and GPO	WEP	Neither**
Social Security coverage	No	Yes. CSRS annuity computed under same rules as other CSRS retirees. When eligible for Social Security benefits (usually at age 62), CSRS annuity is offset by value of Social Security benefit earned during CSRS Offset service.	Yes. For certain FERS employees who retire and are entitled to immediate annuity before age 62, OPM pays "retiree annuity supplement" that substitutes for Social Security part of FERS. It is paid only until age 62, regardless of when retiree applies for Social Security.

^{*}See page 16 for additional details on WEP and GPO.

Source: Office of Personnel Management.

^{**} WEP: If an annuity based on CSRS service was transferred to FERS, WEP rules may apply to that portion. GPO: Must have elected to transfer to the FERS before 01/01/1988 or during belated transfer period ending 06/30/1988. Employees covered by CSRS and who elected FERS coverage after 06/30/1988 must have five years of federal employment covered by Social Security to be exempt from the offset.

Military and railroad retirement plans

MILITARY

RETIREMENT

Military pension does not affect Social Security benefits. Social Security benefits based on your earnings.

CREDIT FOR MILITARY SERVICE

Since 1957, active duty (including active duty for training) covered under Social Security.

Since 1988, inactive duty covered under Social Security. From 1957 through 2001, special earnings credits granted for periods of active duty or active duty for training. If active duty was after 1967, extra earnings already on your record.

Additional earnings are credited to the earnings that are averaged over your working lifetime, not directly to your monthly benefit amount.

SURVIVOR BENEFITS

Social Security survivor benefits may affect benefits payable under optional Department of Defense Survivor Benefit Plan. Check with Department of Defense or military retirement advisor for more information.

RAILROAD RETIREMENT BENEFITS

RETIREMENT

Tier 1: Based on earnings an employee acquired under both railroad and Social Security–covered employment; uses Social Security formula but with railroad age and service requirements*

Tier 2: Based on railroad earnings; similar in concept to defined benefit plan

SPOUSAL

Tier 1: Spouse receives up to 50% of retiree's Tier 1 basic benefit**

Tier 2: Spouse receives up to 45% of employee's Tier 2 basic benefit

SURVIVOR

Tier 1: Survivor receives up to 100% of deceased's Tier 1 benefit**

Tier 2 : Survivor may receive percent of deceased's Tier 2 amount

^{*} Tier 1 benefits reduced by amount of any Social Security benefit paid on the basis of non-railroad employment. Tier 1 benefits also reduced for any Social Security benefit an employee receives that is based on earnings of their spouse.

^{**} Tier 1 portion of spouse or survivor annuity is reduced for any Social Security benefit, even if Social Security benefit is based on spouse's or survivor's own earnings.

Tier 1 portion of spouse or survivor annuity may also be reduced for receipt of federal, state or local government pension based on spouse's or survivor's earnings.

Earnings requirement for disability

In general, to receive disability benefits, you must meet two different earnings tests:

- 1) recent work test
- 2) duration of work test

Recent work test

Test based on your age at the time you became disabled

■ DISABLED BEFORE AGE 24

1.5 years of work required during the three-year period ending with the quarter that disability began

■ DISABLED BETWEEN AGES 24 AND 31

Work required during half the time for period beginning with quarter after turning 21 and ending with quarter that disability began

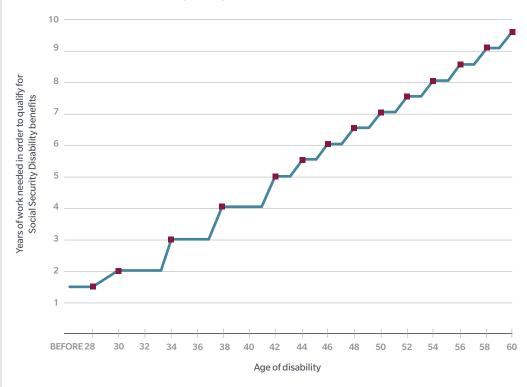
DISABLED AT AGE 31 OR AFTER

Work 5 years out of the 10-year period ending with the quarter that disability began

Source: Social Security Administration.

Duration of work test for disability benefits

Test that you worked long enough under Social Security



Social Security Disability Insurance (SSDI) vs. Supplemental Security Income (SSI)

SOCIAL SECURITY DISABILITY INSURANCE (SSDI)

Qualifications

Based on recent work history*

Full Retirement Age

At FRA, amount does not change

Funding switches from disability trust funds to retirement trust funds

Dependents' eligibility
Health insurance
Survivor benefit

May entitle children and spouse to Social Security benefits

Medicare after two years of disability Based on deceased's disability benefit

Monthly earned income limits**

Trial Work Period

Unlimited earnings for 9 months. Months need to be within a 60 month window. Trial work month is any month in which total earnings are over \$1,160 in 2025

Extended Period of Eligibility

36 consecutive months after Trial Work Period. Can still receive benefits for any month recipient is unable to engage in Substantial Gainful Activity (SGA) = \$1,620 (\$2,700 for statutorily blind individuals)

- If over SGA: no cash benefits for that month
- If under SGA: full cash benefits for that month

SUPPLEMENTAL SECURITY INCOME (SSI)

Must have limited income and resources

Assuming assets, income and life circumstances do not change, dollar amount will not change

Does not entitle children and spouse to Social Security benefits Medicaid

Not available

Assuming income is only SSI and the money you make from your job:

SSA doesn't count the first \$85 of monthly gross earnings SSI benefits reduced 50 cents for every earned dollar over \$85

Student Earned Income Exclusion

A blind or disabled child who is a student regularly attending school, college or university or a course of vocational/technical training can have limited earnings not count against SSI benefits. Maximum income that may be excluded: \$2,350 per month, \$9,460 in all of 2025.

**For information on working and receiving benefits while disabled see Social Security Publication No. 05-10095 "Working While Disabled: How We Can Help". MFS* does not provide advice on Social Security disability or SSI benefits.

Eligibility for family benefits

OUALIFYING EVENT

- Disablement
- Retirement
- Death

CHILDREN QUALIFICATION

- Unmarried
- Younger than age 18
- Or 18 to 19 years old and a full-time student (no higher than grade 12)
- Or 18 or older and disabled (disability must have started before age 22)

CHILD-IN-CARE SPOUSE / WIDOW(ER) QUALIFICATIONS*

- Caring for child who is under age 16 or disabled
- Benefits end if child-in-care spouse/widow(er) remarries

Maximum family benefits*

	CHILDREN'S BENEFIT	CHILD-IN-CARE SPOUSAL / WIDOW(ER) BENEFIT	FAMILY MAXIMUM
If parent is disabled	Up to 50% of disability benefit	Up to 50% of disability benefit	100%–150% of worker's PIA
If parent is retired	Up to 50% of full retirement benefit	Up to 50% of full retirement benefit	150%–180% of worker's PIA
If parent is deceased	Up to 75% of deceased parent's basic Social Security benefit	Up to 75% of deceased parent's basic Social Security benefit	150%–180% of worker's PIA

IF TOTAL AMOUNT PAYABLE TO ALL FAMILY MEMBERS EXCEEDS FAMILY MAXIMUM LIMIT, EACH PERSON'S BENEFIT IS REDUCED PROPORTIONATELY (EXCEPT RETIRED/DISABLED PARENT'S BENEFIT) UNTIL TOTAL EQUALS FAMILY MAXIMUM.

Sources: Social Security Bulletin, Social Security Handbook, Social Security Administration.

^{*}Earnings test applies to benefits received before FRA. If you receive retirement benefits, your excess earnings are charged against the total monthly family benefit. This reduces the total family benefit.

Widow(er) comparison: aged, child-in-care and disabled widow(er)

	AGED WIDOW(ER)	CHILD-IN-CARE WIDOW(ER)	DISABLED WIDOW(ER)
Definition	Age 60 or older Worker died fully insured	Has a child in care under 16 or disabled Worker died fully or currently insured*	Age 50–59 and disabled Worker died fully insured
Marital status	Unmarried or remarried after age 60 If divorced, marriage lasted 10+ years	Unmarried If divorced, marriage does not need to equal or exceed ten years	Unmarried Or remarried after age 50 and after onset of disability If divorced, marriage lasted 10+ years
Maximum benefit	100% of deceased's benefit	75% of deceased's benefit at FRA	71.5% of deceased's benefit at FRA
Factors that may affect benefit amount	Earnings test Reduced if widow(er) claims before FRA Widow(er) limit may apply if deceased claimed before FRA Increased if deceased claimed after FRA	Earnings test Family maximum (150%–187.5% of deceased's benefit at FRA)	Earnings test

Earnings limit applies to benefits received before FRA.

^{*} Currently insured: deceased earned at least six credits during the three years prior to death. Fully insured: You need at least one quarter of coverage for each calendar year after you turned 21 and the earliest of the following: the year before you attain age 62, the year before you die or the year before you become disabled. When you have earned 40 quarters of coverage, you are permanently (and fully) insured.

Determining the taxable portion of Social Security

	SINGLE	MARRIED FILING JOINTLY
Social Security benefits not included in income	<\$25,000 of combined income	<\$32,000 of combined income
Up to 50% of Social Security benefits included in income and taxed	\$25,000 – \$34,000 of combined income	\$32,000–\$44,000 of combined income
Up to 85% of Social Security benefits included in income and taxed	> \$34,000 of combined income	> \$44,000 of combined income

Combined income



WHAT COMBINED INCOME DOES NOT INCLUDE

- Roth IRA and Roth 401(k)/403(b)
- Life insurance proceeds

■ Inheritance and gifts

- Nontaxable portion of pensions and annuities
- Qualified charitable distributions
- HSA withdrawals for qualified medical expenses

Sources: IRS.gov, Social Security Administration. † Examples may include municipal bond income, income from savings bonds to pay for higher education and deductions for qualified educational loans. Not an all-encompassing list.

FICA taxes*

	EMPLOYEE	EMPLOYER	TOTAL
Social Security	6.20%	6.20%	12.40%
Medicare	1.45%**	1.45%**	2.90%**
Total	7.65%**	7.65%**	15.30%**

Workplace contributions

	SOCIAL SECURITY (FICA) AND MEDICARE	FEDERAL INCOME TAX
Employee elective salary deferrals – pre tax	Yes	No
Employee elective salary deferrals – Roth	Yes	Yes
Employer matching and nonelective contributions	No	No
HSA contributions through payroll	No	No

^{*} FICA is based on gross wages before contributions to employer sponsored retirement plans, health insurance plans and other deductions that may reduce federal taxes.

^{**} Does not include Additional Medicare Tax of .9% on earnings over \$200,000 (\$250,000 for married couples filing jointly). Sources: IRS.gov, Social Security Administration.

Medicare taxes on earnings

Earnings thresholds	EMPLOYEE	EMPLOYER	TOTAL
Single < \$200,000 Married filing jointly < \$250,000 Married filing separately < \$125,000	1.45% on earnings < threshold	1.45% on earnings < threshold	2.9% on earnings < threshold
Single > \$200,000 Married filing jointly > \$250,000 Married filing separately > \$125,000	2.35% on earnings > threshold	1.45% on earnings > threshold	3.8% on earnings > threshold

Medicare, Social Security and HSA nuances

Medicare and Social Security

Cannot refuse Medicare Part A if age 65 and receiving Social Security

Medicare and HSA

Cannot make contributions to HSA if receiving Medicare

Medicare and Hold Harmless

 $Social \, Security \, payments \, not \, reduced \, if \, Part \, B \, premium \, increases$

EXCEPTIONS:

■ New enrollees to Medicare Part B

- Modified Adjusted Gross Income (MAGI) > \$106,000 single (\$212,000 married filing jointly)
- Not receiving Social Security benefits
- Part D premiums may increase regardless of income

Sources: Medicare, IRS.gov, Social Security Administration.

Medicare Parts A and B (Original Medicare)



- Have paid Medicare taxes for 40 quarters or have a spouse who has
- Age 65 or older
- Qualify for Social Security Disability Insurance (SSDI)
- End-stage renal disease/ALS

What Medicare Part A Covers

- In-person hospital care
- Skilled nursing facility
- In-patient nursing care (not long-term or custodial care)*
- Some home health care and hospice
- Large network

What Medicare Part B Covers

- Preventative services
- Emergency room visits/urgent care
- Durable medical equipment
- Mental health (in-patient/out-patient/partial hospitalization)**
- Limited out-patient prescription drugs
- Clinical research

Source: Medicare.gov.

^{*}Medicare may cover only some of the costs of skilled nursing care provided in a skilled nursing facility for up to 100 days provided you have days left in a benefit period, it follows a qualifying hospital stay and your doctor has decided you need daily skilled care.

^{**}Mental health care has both Part A and B components.

What Original Medicare doesn't cover

Long-term or custodial care

Routine physical exams

Most dental care and dentures

Hearing aids and hearing aid fitting appointments

 \bigcap Eye exams (for prescription glasses)

Most medical transportation in nonemergency circumstances

Elective cosmetic surgery

Most medical care received outside the United States

Massage therapy

Not an all-encompassing list. Source: Medicare.gov.

Medicare Parts B and D premiums for 2025

Individual Tax Return in 2023	Joint Tax Return in 2023	MONTHLY PART B PREMIUM PER PERSON	MONTHLY PART D PREMIUM PER PERSON		
<\$106,000	<\$212,000	\$185.00	Plan premium		
\$106,001-\$133,000	\$212,001-\$266,000	\$259.00	\$13.70 + plan premium		
\$133,001–\$167,00	\$266,001-\$334,000	\$370.00	\$35.30 + plan premium		
\$167,001-\$200,000	\$334,001-\$400,000	\$480.90	\$57.00 + plan premium		
\$200,001-\$499,999	\$400,001-\$749,999	\$591.90	\$78.60 + plan premium		
\$500,000+	\$750,000+	\$628.90	\$85.80 + plan premium		
		PREMIUMS BASED ON MAGI FROM TWO YEARS AGO			

Medicare premiums are based on your Modified Adjusted Gross Income (MAGI) from two years prior. The MAGI used to calculate Medicare premiums is the sum of your adjusted gross income (AGI) (found on line 11 of the Internal Revenue Service (IRS) tax filing form 1040) plus tax-exempt interest income (line 2a of IRS Form 1040).

Sources: Medicare.gov, Social Security Administration.

Original Medicare costs

PART A COST*	
Part A Hospitalization (In-Patient)	\$1,676 deductible Days 1–60 no copayment Days 61–90 \$419 copayment Days 91–150 \$838 copayment while using lifetime reserve days (lifetime reserve days capped at 60) Days 150+ pay full per day cost
Skilled Nursing Care Facility	Following a qualifying in-patient stay of 3+ consecutive day Days 1–20 no copayment Days 21–100 \$209.50 per day copayment Days 101+ pay full per day cost
Home Health Care	No copayment for covered healthcare services
Hospice Care	No copayment for hospice care services Potentially: A copayment of up to \$5 for each prescription drug and other similar products for pain relief and symptom control while you're at home Medicare covers 95% if the approved amount for inpatient respite care for up to 5 consecutive days**

DART B COSTS	
PART B COSTS	
Part B general	Pay monthly premium
costs	(see page 29)
	\$257 annual deductible
	Medicare pays 80% of the
	approved cost of care
	Beneficiary pays 20% of
	approved cost
	Some doctors may charge
	more than the approved cost
Clinical Laboratory	¢ο
Clinical Laboratory Services	\$0
Sel vices	

^{*} If you do not qualify for Medicare Part A without a premium, your premium may be \$285 or \$518 depending on how long you or your spouse worked paying Medicare Taxes.

^{***} Respite Care is temporary care provided in a Medicare-approved nursing home, hospice inpatient facility or hospital so that a family member or friend who is the patient's caregiver can rest or take time off. The patient can stay for up to five days each time the caregiver gets respite care.

Source: Medicare.gov.

Medicare Part D prescription drug coverage

■ Medications vary by plan chosen

- Income-Related Monthly Adjustment Amounts (IRMAA) also apply to Part D Coverage**
- Check the plan's formulary for your medications*
- Review annually

■ Premiums will vary by plan chosen





After \$2,000 in out-ofpocket costs, no additional cost for covered medications

^{*}Formulary is a list of covered medications.

^{**} See page 29 for more information on Part D premiums. Source: Medicare.gov.

Comparison between Medicare Advantage and Supplement Plans

	MEDICARE ADVANTAGE (PART C) PLANS	MEDICARE SUPPLEMENT (MEDIGAP) PLANS
Costs	May not have a monthly premium aside from your Part B premium. Pay deductible, copay, coinsurance for health care received	Additional monthly premium along with your Part B premium
Prescription Drug Coverage	Included in most plans	Not included
Network	Generally restricted to in-network	No restrictions/nationwide coverage
Doctors and Hospitals	Utilize doctors and hospitals within the plan network	Choice of doctors and hospitals
Referrals	May need referrals to see specialists	Can meet with specialists without a referral
Preauthorization	May need preapproval	No
Enrolling	Restricted to certain enrollment periods	Apply after you turn age 65 and enroll in Medicare Part B

Source: Medicare.gov.

Differences in Medigap/Supplement Plans

MEDIGAP/SUPPLEMENT BENEFIT*	Plan A	Plan B	Plan C	Plan D	Plan F ¹	Plan G¹	Plan K²	Plan L²	Plan M	Plan N³
Part A Coinsurance and hospital costs up to an additional 365 days after Medicare Part A Benefits are used up	Yes	Yes	Yes	Yes	Yes	Yes	Yes	Yes	Yes	Yes
Part B Coinsurance or copayment	Yes	Yes	Yes	Yes	Yes	Yes	50%	75%	Yes	Yes
Blood (first three pints)	Yes	Yes	Yes	Yes	Yes	Yes	50%	75%	Yes	Yes
Part A hospice copayment or coinsurance	Yes	Yes	Yes	Yes	Yes	Yes	50%	75%	Yes	Yes
Skilled nursing care facility copayment to coinsurance	No	No	Yes	Yes	Yes	Yes	50%	75%	Yes	Yes
Part A deductible	No	Yes	Yes	Yes	Yes	Yes	50%	75%	50%	Yes
Part B deductible	No	No	Yes	No	Yes	No	No	No	No	No
Part B excess charge (doctors not accepting assignment)	No	No	No	No	Yes	Yes	No	No	No	No
Foreign travel exchange (up to plan limits)	No	No	80%	80%	80%	80%	No	No	80%	80%
Out of pocket limit	N/A	N/A	N/A	N/A	N/A	N/A	\$7,220 in 2025	\$3,610 in 2025	N/A	N/A

If you turned 65 on or after January 1, 2020, Plans C and F are no longer available. If you were eligible for Medicare on January 1, 2020, but not enrolled, you may be able to get these two plans.

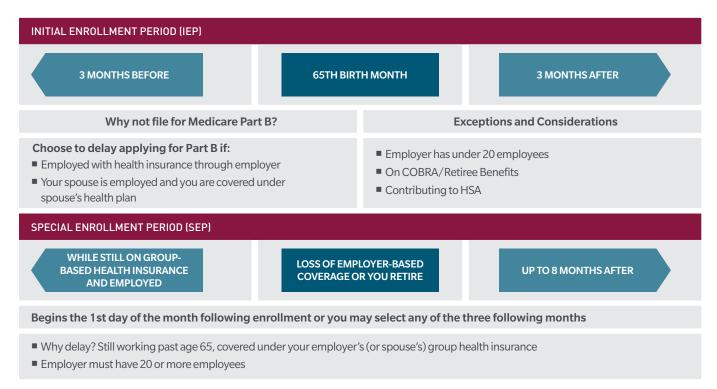
*Massachusetts, Minnesota, Wisconsin have state specific Supplement/Gap plan option:

¹ Plan F and G are high deductible in some states.

² Plans K and L inform you of how much you'll pay for approved services before you reach the out-of-pocket yearly limit and Part B Deductible. After those are met, the plan will pay 100% of the approved cost.

³ Plan N pays 100% of the costs of Part B services, except for copayments for some office visits and some emergency room visits. Source: Medicare.gov.

Initial and Special Enrollment Periods



If taking Social Security prior to age 65, automatically enrolled into Medicare Parts A and B at age 65. Source: Medicare.gov.

Other Enrollment Periods

GENERAL ENROLLMENT PERIOD	OPEN ENROLLMENT PERIOD	MEDICARE ADVANTAGE OPEN ENROLLMENT
Missed either Initial Enrollment Period or Special Enrollment Period January 1 through March 31 May incur penalties	Change from Original Medicare Parts A and B to a Medicare Advantage (Part C) Plan Switch from a Medicare Advantage Plan with a prescription drug plan to one without Join or switch Medicare Part D Prescription Drug Plans Can alter coverage by switching from one plan with your current insurer to another or change insurers October 15 – December 7 Changes take effect January 1	Those enrolled in a Medicare Advantage/ Part C plan can make a one-time change to a different Medicare Advantage Plan with or without a prescription drug plan, or can elect to change back to Original Medicare Parts A and B. During this period, you can also enroll in a stand-alone Part D prescription drug plan January 1 through March 31 Occurs within the first three months you get Medicare/Medicare Advantage/Part C Plan Starts first day of the month after plan receives request

Source: Medicare.gov.



MFS FUND DISTRIBUTORS, INC., MEMBER SIPC, BOSTON, MA MFSP_SSREFER_GDE_12_24 34928.17